

Top 5

End of Semester

Best Practices

Meet the Instructional Designers



Heather Rippetoe

College of Education
Whitson-Hester School of Nursing
College of Fine Arts



Mallory Matthews

College of Business
Interdisciplinary Studies
Agriculture & Human Ecology



College of
Arts & Sciences



Carrie Roberson

College of
Engineering



Session Resources:

- Session will be recorded.
- Slide deck will be shared.
- Links to resources throughout presentation.
- We will be in the chat to answer any questions.
- Book a <u>consultation</u> with your instructional designer!



Top 5 End of Semester Best Practices

- 1. Reflect
- 2. Revisit
- 3. Revise
- 4. Recognize
- 5. Reserve Time





Reflect

Take time to examine your accomplishments this semester

- What worked well in the course?
- What did not work as planned?
- What technical difficulties did I or my students have?
- What areas of the course would I like to improve?
- What can I change or enhance within my control?
- What content or activities would I like to add/change?
- Are the course materials accessible?
- Do I want to re-evaluate my grading scales/policies?

Reflection

Questions

We want to hear from you:

- What are some "wins" from your semester?
- Share out in the chat





Reflection

- Revisit the course objectives
- Identify the overall goals of the course
- Edit authentic assignments & assessments |
- Align learning activities accordingly



Revisit

Review materials and assessments



Course Clean Out





Course Clean Out





Clean Up the Old Course





Look for Outdated Materials

The easier navigation is, the more time students have for learning. Removing old and outdated content helps reduce cognitive load.

Look for Broken Links

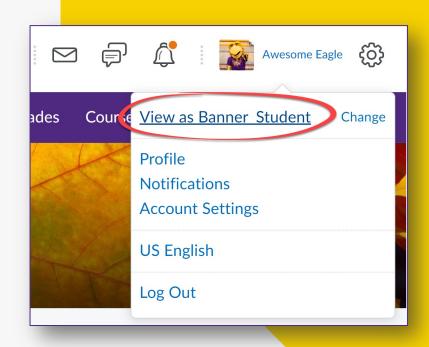
Make sure your links are still live and working.

Update the Syllabus

View the latest syllabus update in Faculty Resources on the <u>Provost's website</u>. Check <u>accessibility of syllabus</u> and materials included.

Review Course Contents





View course as a student

Navigate course as a banner_student

Master Course

- Add New Contents to the Master Course by <u>Copying Course</u> <u>Components</u>
- Delete old/outdated information that is no longer needed for future courses.

Backup your D2L course and gradebook (if applicable)

Export components to a local file Export Grades to CSV or Excel



Revise

Prepare for next semester with syllabus revision and intentionally plan engagement strategies



Syllabus Revision

Tn Tech Syllabus Information

- Course Objectives
- Dates listed and correct
- Availability of instructor
- Availability of course materials
- Grading revisions or policy changes
- Generative Al Syllabus Statement





Engagement Strategies



Voice & Choice

- Videos / Interaction
- Surveys / Poll Everywhere
- Active Learning

Feedback

- Rubrics
- Peer reviews
- Multiple attempts

Career Related

- Real world scenarios
- Authentic activities & assignments
- Problem based learning





Recognize

Remember what you do *does* matter Recognize your colleagues



Remember...

- Teaching matters.
- Research matters.
- Guiding and mentoring students matter.

We want to hear from you:

Did you:

- Try a new teaching method?
- Seek authentic feedback from students?
- Develop a new prep?
- Collaborated with colleagues to share best practices
- Identify course refinements for next semester?

Share out in the chat!





Recognize

Take a moment to encourage

and recognize a co-worker



Reserve Time

Schedule time to work on the course to make improvements







Consultations

- Course Design
- Learning objectives
- Tech-Enhanced iLearn Templates

Observations

- Not sure where to start?
- Trying a new classroom strategy?
- We offer feedback and support!

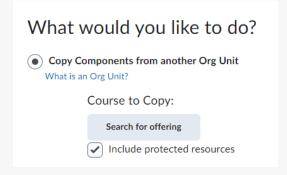
SGIDs

- Small Group Instructional <u>Diagnostic</u>
- Midpoint of every semester
- Fall is already booking!

For any questions, please <u>schedule a consultation</u> with one of our technology specialists or instructional designers.







Resources:

- Copy Course Components
- <u>Tutorial Video</u>

Copy the Course

- Go to the **NEW** course where you would like to copy the information.
- 2. Access from settings or Course Management
- 3. Choose **Copy Components from Another Org Unit** and choose the course you want to copy.
- 4. Select what items you want to copy.



Semester Wrap-Up Checklist

✓ Reflect

Take time to examine your accomplishments this semester

✓ Revisit

Review materials and assessments

✓ Revise

Prepare for next semester with syllabus revision and intentionally plan engagement strategies.

✓ Recognize

Remember what you do does matter & recognize your colleagues

✓ Reserve Time

Schedule time to work on the course to make improvements.

Join us this summer!

<u>Summer Intensive: Teaching with AI at Tennessee</u>
<u>Tech</u>

Featuring interactive sessions practicing using AI for alignment and assessment and a panel of faculty discussing AI use in their classes


May 13, 2024, 8:00 am – 2:00 pm Coffee, pastries, and lunch provided Volpe Library 112

<u>Summer Virtual Reading Group: Teaching with AI: A</u>

<u>Practical Guide to a New Era of Human Learning</u>

(book provided)

Tuesdays from 11-11:30 June 4-July 30



CIIL
Summer 2024
Opportunities



SLIDESMANIA.COI

References/Resources

Brightspace (D2L) Resources:

- Semester Start Checklist for Instructors
- <u>Finishing Your Semester and Course Wrap-Up</u>
- Ask an Educator: How do I end the semester successfully?

TnTech Resources:

- Copy Course Components
- Start of Semester Checklist

References:

CTLD Support (2022). Copy a Canvas Course into the New Semester. *Metropolitan State University of Denver*. Web Address.

D2L End of Semester Checklist for Instructors. *Savannah State*. Web Address.

End of Semester D2L Tips. Office of Information Technology. University of Colorado Boulder. Web Address.

Thank you!

Questions, Comments, Concerns?

Please take a moment to fill out our feedback survey for today's session.

